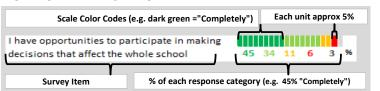
#### LASALLE II

#### **HOW TO READ THIS REPORT**



#### **MEASURE SCORES**

- Scores are calculated by aggregating the response items in that measure, giving more weight to those reponse items that are harder to agree with.
- Because schools are compared to other schools in the district, performance may be labeled "weak" despite having a majority

## SCORE SCALE 80-100 VERY STRONG STRONG NEUTRAL

WFAK

0-19 VERY WEAK

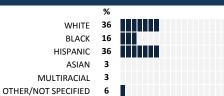
# of positive responses to individual items.

## **RESPONSE RATE**

#### 48% My School's Response Rate

- Results not reported for schools with a response rate less than 30%.
- · Response rate estimated by dividing the school's April 2015 enrollment by total number of children parents report having at the school.

# **SURVEYED PARENT RACE**



#### SCHOOL RECOMMENDATION

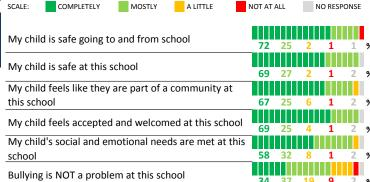
How likely are parents to recommend this school, on a scale of 1 to 10?

My School's Average Score

9.1

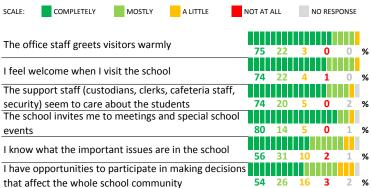
#### **SCHOOL SAFETY**

How much do you agree with the following statements about your child's school?



# SCHOOL COMMUNITY

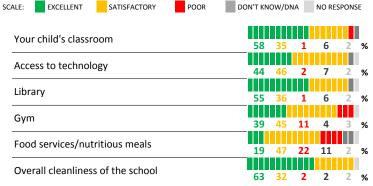
How much do you agree with the following statements about your child's school?





My School's Score	46	NEUTRAL
-------------------	----	---------

How would you rate the quality of the following facilities at your school?



## **PARENT-TEACHER PARTNERSHIP**

My School's Sco	re	38	WEAK

How much do you agree with the following statements about your child's					
teacher?					
SCALE: COMPLETELY MOSTLY A LITTLE	NOT AT ALL	N	IO RESPO	NSE	
The teacher(s) respects me	80 1	7 3	0	1 %	
The teacher(s) does his or her best to help my child			Tim		
learn	68 2	7 3	1	2 %	
The teacher(s) always has my child's best interest in					
mind	70 24	1 5	0	2 %	
I am comfortable sharing my concerns with this	TÍTT	ini			
teacher(s)	75 2	3	1	2 %	
teacher(s)					
My child can learn a lot from this teacher(s)	72 2			1 04	
A 1:11 :111 C 1 1 1 1 1	/2 2:	5 4		1 %	
My child will be more successful as an adult because					
of this teacher(s)	63 28	36	2	1 %	
The teacher(s) let me know what they are working					
on in class	62 20	5 10	1	1 %	
The teacher(s) contacts me personally to discuss my					
child (strengths, weaknesses)		3 10	10	1 %	
The teacher(s) provides suggestions for how to					

# **ADDITIONAL ITEMS**

How much do you agree with the following statements?

	SCALE: COMPLETELY	MOSTLY A LITTLE	NOT AT ALL	NO RESPONSE	
,					
I'm happy with my child's summer learning					
,	opportunities.		40 30	<b>17 8</b> 6 %	
	I feel like grading prac	tices in this school are fair			
I feel like grading practices in this school are fair		53 37	<b>7 1</b> 3 %		
	The children at this sol	hool respect the school staff			
,	The enhanch at this ser	noor respect the school stan	<b>57 39</b>	3 0 2 %	
	School ID - 610520	Network - Network 6			



support my child in school

Office of Accountability

November 2015